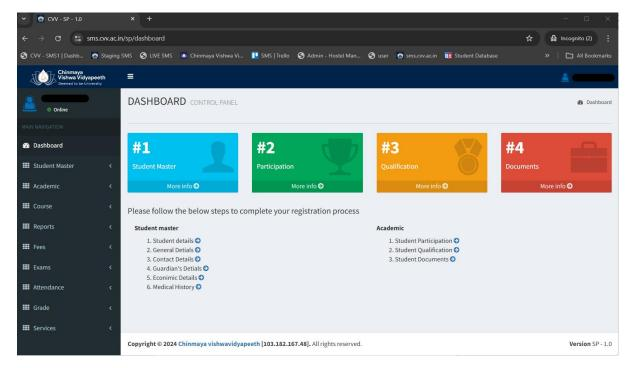
Student portal documentation

Weblink - https://sms.cvv.ac.in/sp/

Login credentials – Use the existing login credentials provided by the IT department

Once you successfully login the system you will reach the system Dashboard

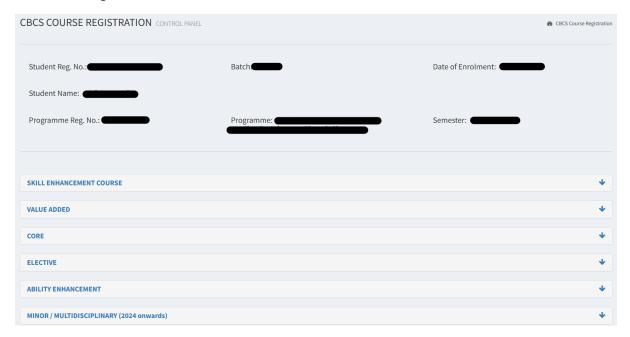


Menus are in the left panel

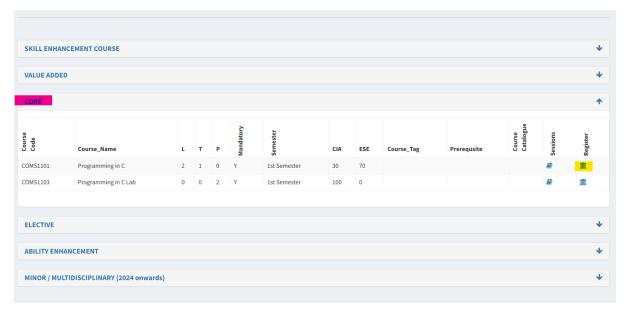
- 1. Student Master
 - a. Click the student master menu and select the submenus for updating the student profile
- 2. Academic
 - a. Under academic menu, there are 3 submenus
 - i. Participation for recording all the participation records
 - ii. Qualification for all the qualification records like, 10th, 11th &12th etc.
 - iii. Documents for upload all the certificates and necessary documents like, 10th, 11th & 12th, Adhar, Passport, etc.

3. Course

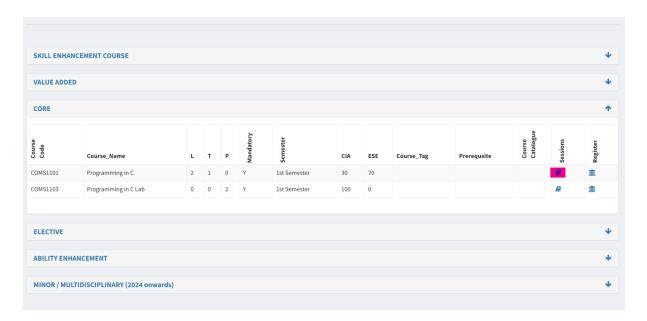
- a. Course registration
 - i. Select the menu and student will get the the below screen for course registration.



b. Expand the program group and click the register button



- c. Once you select the register button it will popup the 'course has been registered'
- d. After successful registration select the session button for selecting the desired sessions.



e. A popup window will open and select your session.

Sessions for Course: Programming in C Please join only for the sessions as per your time table, Check the faculty, date (from & to) and day/time/venue before joining a session properties of the faculty of thDate From Date To Day_/_Time_/_Venue Мах Ä Monday . 09:00:00 - 10:00:00 [LVP-A416] 1060 Deepu Benson 2024-07-31 2024-11-29 Class Room Wednesday , 14:00:00 - 15:00:00 [LVP-A416] Thursday , 15:00:00 - 16:00:00 [LVP-A416] Friday , 15:00:00 - 16:00:00 [LVP-A416] Tuesday , 10:00:00 - 11:00:00 [LVP-A425] Wednesday , 15:00:00 - 16:00:00 [LVP-A425] 1075 2024-07-31 2024-11-29 Thursday , 14:00:00 - 15:00:00 [LVP-A425] Friday , 14:00:00 - 15:00:00 [LVP-A425] Tuesday , 11:00:00 - 12:00:00 [LVP-A427 Tuesday , 15:00:00 - 16:00:00 [LVP-A427] Thursday , 09:00:00 - 10:00:00 [LVP-A427] Friday , 09:00:00 - 10:00:00 [LVP-A427] Tuesday, 14:00:00 - 15:00:00 [LVP-A504] Wednesday , 15:00:00 - 16:00:00 [LVP-A504] Thursday , 11:00:00 - 12:00:00 [LVP-A504]

4. Reports

- a. Course registered
 - i. Students will get the registered course details on semester wise
- b. Receipts
 - i. Students can select and download fee receipts.
- 5. Fees
 - a. Fees Student can remit fees through online once it processed by the respective department.
- 6. Exams
 - a. Regular Exams (Exams)
 - i. Students can view the circulated exams and can register the examination and do the online payment
 - b. Supplementary Exams
 - i. All the supplementary examinations will be available under this section. Students can register and do online payment.

7. Attendance

a. Students can able see their session attendance

8. Grade

- a. CIA
 - i. Students can see their CIA marks which are published by the faculties
- b. Semester Results
 - i. Students can see their semester results which are published by the COE
- c. Grade sheet
 - i. Students can see their grade sheets and download

9. Student Services

a. The student services submenu will open based on the respective events.